## ALPS | CoreCommodity Natural Resources ETF

NASDAQ: CCNR

This semi-annual shareholder report contains important information about ALPS | CoreCommodity Natural Resources ETF (the "Fund" or "CCNR") for the period of November 1, 2024 to April 30, 2025 (the "Period"). You can find additional information about the Fund at <u>https://www.alpsfunds.com/exchange-traded-funds/ccnr</u>. You can also request this information by contacting us at 866-759-5679.

## WHAT WERE THE FUND COSTS FOR THE PERIOD?

(based on a hypothetical \$10,000 investment)

	Costs of a \$10,000 Investment	Costs Paid as a Percentage of a \$10,000 Investment
ALPS   CoreCommodity Natural Resources ETF	\$19	0.39%

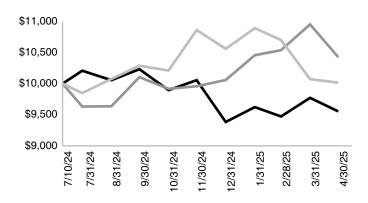
# Comparison of change in value of a \$10,000 investment in the Fund and the Indexes

The Fund's past performance is not a good predictor of the Fund's future performance. The chart and the Average Annual Total Returns table do not reflect the deduction of taxes that a shareholder would pay on Fund distributions or sale of Fund shares.

ALPS | CoreCommodity Natural Resources ETF (NAV) - \$9,554

Bloomberg Commodity Total Return Index - \$10,426

Bloomberg US 1000 Total Return Index - \$10,016



### Average Annual Total Returns (as of April 30, 2025)

	Since Inception (07/10/2024)
ALPS   CoreCommodity Natural Resources ETF - NAV	-4.46%
Bloomberg Commodity Total Return Index	4.26%
Bloomberg US 1000 Total Return Index#	0.16%

<sup>#</sup> This index represents a broad measure of market performance for purposes of new regulatory requirements.

For the most current month-end performance data, please call 1-866-759-5679.

#### WHAT ARE SOME KEY FUND STATISTICS?

Net Assets	\$340,881,300
Number of Portfolio Holdings	294
Portfolio Turnover Rate#	73%
Total Advisory Fees Paid#	\$610,887

<sup>#</sup> During the period.

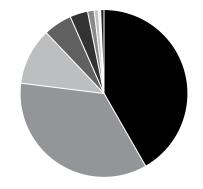
Semi-Annual Shareholder Report April 30, 2025

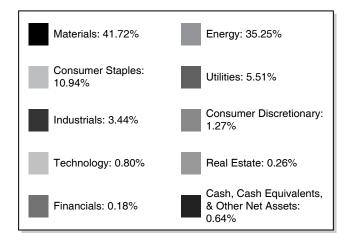
## WHAT DID THE FUND INVEST IN?

## Sector Allocation\*\*

## Top Ten Holdings\*\*

Evolution Mining, Ltd.	1.38%
Northern Star Resources, Ltd.	1.31%
Agnico Eagle Mines, Ltd.	1.19%
Boliden AB	1.17%
Teck Resources, Ltd.	1.09%
Hudbay Minerals, Inc.	1.03%
Murphy Oil Corp.	1.00%
Newmont Corp.	0.99%
Array Technologies, Inc.	0.87%
Grupo Mexico SAB de CV	0.87%
Total % of Top 10 Holdings	10.90%





\*\* As a percentage of net assets. Holdings are subject to change

## WHERE CAN I FIND ADDITIONAL INFORMATION ABOUT THE FUND?

If you wish to view additional information about the Fund, including but not limited to the Fund's prospectus, financial information, holdings, and proxy voting information, please visit <a href="https://www.alpsfunds.com/exchange-traded-funds/ccnr">https://www.alpsfunds.com/exchange-traded-funds/ccnr</a>.

#### HOUSEHOLDING

If you have consented to receive a single annual or semi-annual shareholder report at a shared address you may revoke this consent by calling the Transfer Agent 866-759-5679.

